

## **The LSST Science Platform**

**Gregory Dubois-Felsmann LSST Science Platform Scientist** 

DENERGY SLAC

Caltech/IPAC October 24, 2017

CHARLES AND LISA SIMONYI FUNE





Aura

200



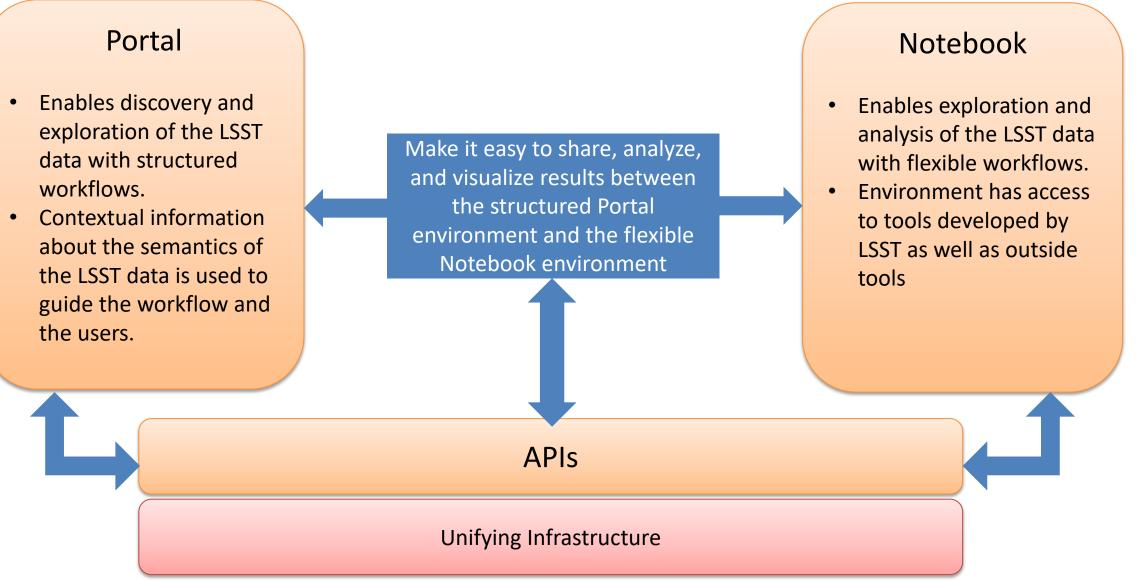


## - Purpose

- Enable access to the LSST data products
- Enable visualization and exploration of the LSST data
- Provide an interface for added-value processing and analysis close to the data
  - Interactive Python-based interaction with the data is key! LSST DM code base is Python (and C++ below).
- Provide access to documentation:
  - Data content, data quality, data processing, software, survey, Observatory
  - Contextual navigation of the data model
- Customers
  - LSST Data Rights Scientists, Science Collaborations, and LSST Project staff
  - The Platform needs to be simple enough to engage general users and flexible enough to meet the needs of experienced users; users will grow and adapt with time.
  - The Platform is used internally for science validation, commissioning, calibration.









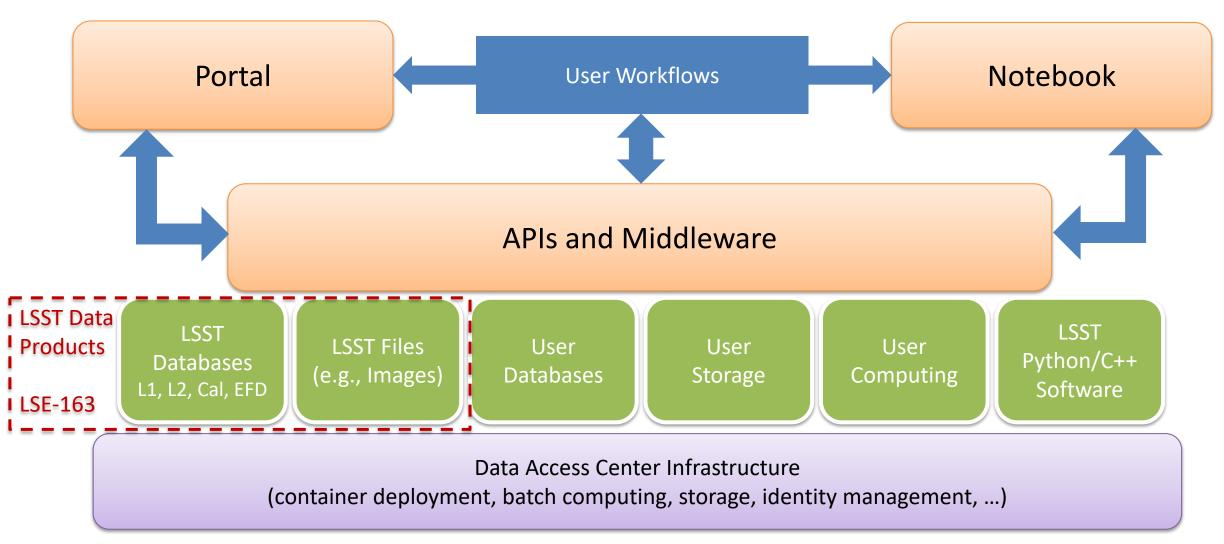


- The Science Platform concept rests on the provision of three "Aspects" of access to the LSST data, storage, and computing: Portal, Notebook, and APIs
  - A Portal with access to all LSST data products, visualization and exploration tools, and structured workflows that guide users to discover and understand the data and their semantic connections.
  - A Notebook-style flexible, interactive Python computational environment (JupyterHub/Lab) with access to the LSST Data Products, computing, and storage, and with pre-provisioned access to installed versions of the LSST Python/C++ software stack.
  - A set of APIs underpinning these user environments, both internally and externally available, providing access to the Data Products, primarily based on IVOA standards.
- All these rest on a computational infrastructure; a flexible LSST and user storage infrastructure; and a database system supporting both the Project data products and users' own databases.
- Enable the users to create workflows that cross between the Portal and Notebook environments and the use of the APIs as their needs dictate.



## Science Platform Underpinnings





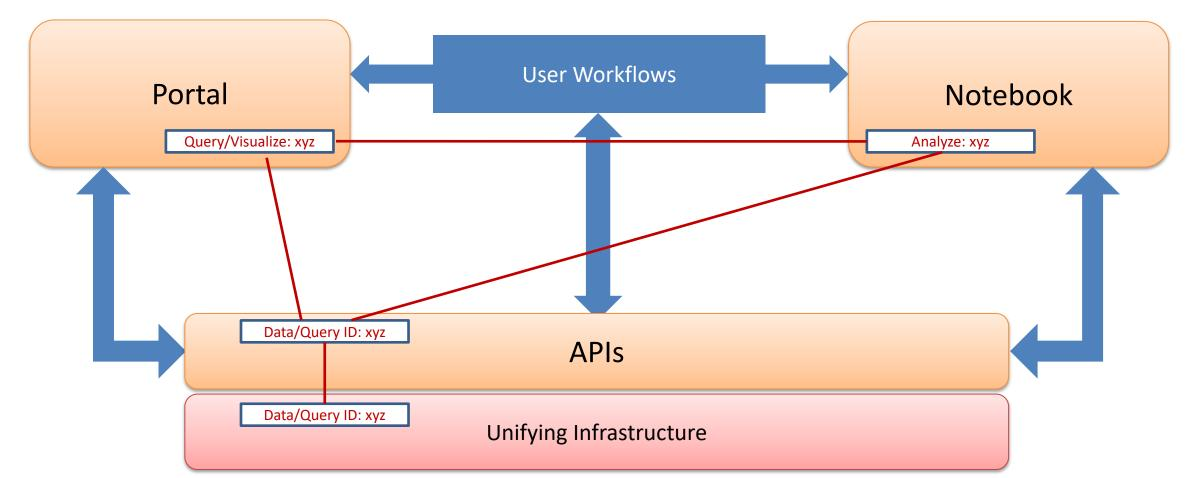




- Portal
  - Based on an evolution of the open-source Firefly toolkit that is used in the IRSA archives
    - Native astronomical image visualization with data overlays
    - Tabular data viewing, 2D & 3D plotting, filtering, sorting, synthetic columns, with brushing and linking
    - All-sky visualization based on HiPS and MOC
  - Data exploration workflows illuminating the connections among the LSST data products
- Notebook
  - Based on JupyterHub (for login, session control) and JupyterLab
  - Container-based deployment of the LSST software stack
  - Python processes execute close to the data at the LSST Data Access Centers
- APIs
  - Preferring IVOA protocols (e.g., TAP, SODA, VOSpace) wherever feasible
  - May need some extensions for the richness of the data model or performance, still evaluating







 Connections enable sharing of data between components and therefore more complex workflows and analysis





- Users are not confined to one aspect or the other
  - The design provides simple data connections among all the aspects of the Science Platform
    - Enabled by the common Data Access API architecture and computing infrastructure
    - Enabled by the availability of interfaces allowing transfer of data and control from Aspect to Aspect
  - Find or create data in one aspect; view or analyze that data in another aspect
- Queries are shareable across the Portal and the Notebook, e.g.:
  - Build a query in the Portal UI; verify the results by browsing it in the UI; access the results from the Notebook for further analysis
  - Code a complex ADQL query in the Notebook; browse the results in the Portal
  - Capture a query formulated in the Portal as code reusable later as a Notebook-driven query
  - Connections can be made either through identity management (the system remembers the queries you have performed, and caches recent results) or through simple UI actions (e.g., copy/paste of a query token between windows)
    - Asynchronous TAP is very useful as part of this
- Moving from data discovery to analysis
  - We expect to provide a "one click" means of launching a fresh notebook with pre-configured access to the results of data identified in the Portal





- The Portal can be driven from the Notebook, e.g.:
  - Results of complex computations can be pushed to the Portal and explored, with immediate linkage to associated LSST data products
  - Multiple users can share a Portal view the system can be used for collaboration
- The Notebook can access data from the Portal:
  - Results of Firefly operations (synthetic columns, interactive filtering/brushing) are retrievable via Python APIs in the notebook
  - Users can set up callbacks in the Notebook driven by extensible UI actions in the Portal
- LSST-aware visualizations developed for the Portal are all readily adaptable for use in the Notebook
  - Jupyter(Lab) widgets and extensions
  - Helps make the user experience common across aspects
  - But the whole ecosystem of community tools is available as well: Bokeh, datashader, matplotlib